

VM24H1D21T Cartesian™ - Specification Sheet

Features

- Modular Vanity Build arrays both stacked and ganged
- Mates to both H1D21 (7.5" high) & H2D21 (15" high) Series
- Handleless ergonomic continuous drawer
- Tip-out front storage version allows for standard undermount sink

Construction

- All aluminum and glass construction designed for disassembly and recycle, aluminum structural frame and drawer sides, glass drawer fronts, and safety backed glass drawer bottom
- Constructed for wall hanging loads with stone tops
- Glass fronts and optional side kits are replaceable
- Includes installation hardware using secure structural bolts
- Glass side kits sold separately

Codes/Standards Applicable

- · Night Light Option is ETL certified to:
 - UL 2108
 - CSA Standard C22.2 No. 12

Dimensions

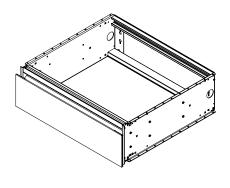
Height: 7-1/2" (191 mm)

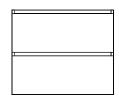
Width: 24-1/8" (613 mm) - with side kits installed

Depth: 21-3/4" (552 mm)

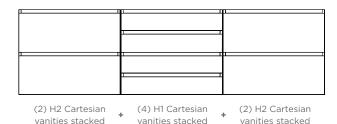
Configurable Options

- Choice of front Tip out, split plumbing drawer, or full width drawer
- Integrated LED night light (L) Light bar built into top frame provides drawer illumination
- Glass finish options: Mirror, patterned glass, and back painted glass - gloss or matte
- \bullet Other widths available 12" (308 mm) / 30" (765 mm) / 36" (918 mm)
- 15" (381 mm) drawer height available H2
- Shallow depth available 18-3/4" (476 mm) D18





Two H2 - 15" (381 mm) Cartesian vanities stacked Total height 30" (762 mm)



Model Number Key							
Vanity	Cartesian	Width	Height	Depth	Drawer Style	Glass Finish	Night Light
V	М	24"	H1 = 7-1/2"	D21 = 21-3/4"	T = Tip Out	10 = Mirror 11 = Tinted Gray Mirror 12 = Satin Bronze 19 = Satin White 20 = Black 21 = White 22 = Beach 23 = Ocean 24 = Smoke Screen 25 = Silver Screen 26 = Matte White 27 = Matte Gray 28 = Matte Black 60 = Reeded White 61 = Reeded Brass	N = Base Unit L = 5000K S = Selectable 2700K / 4000k

Model Number Key

Electrical System

Night light option - 12VDC plug-in transformer
 Locate wall outlet as per installation instructions 209-1231

Add-On Accessories

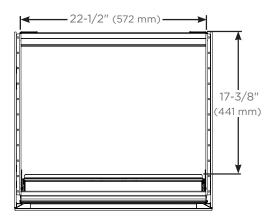
• Robern Engineered Stone Tops and porcelain sink available

Modular Kits

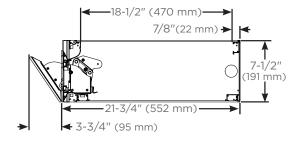
Available in 4 heights (based on final configuration)

- Side kits (Single):
 - 7-1/2" (VM1SKH1D21##)
 - 22-1/2" (VM1SKH3D21##)
- Side kits (Pair):
 - 7-1/2" (VM2SKH1D21##)
 - 22-1/2" (VM2SKH3D21##)
- Ganging kits:
 - 7-1/2" (VMGKITH1)
 - •22-1/2" (VMGKITH3)
- Alcove finishing kits:
- 7-1/2" (VMAKITH1)
- 22-1/2" (VMAKITH3)

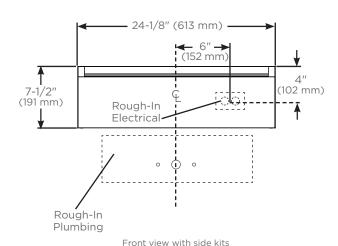
- 15" (VM1SKH2D21##)
- 30" (VM1SKH4D21##)
- 15" (VM2SKH2D21##)30" (VM2SKH4D21##)
- 15" (VMGKITH2)
- 30" (VMGKITH4)
- 15" (VMAKITH2)
- 30" (VMAKITH4)



Top view for plumbing and sink clearance



Side views for plumbing and sink clearance with door front



Installation Notes

Install this product according to the installation guide 209-1231.

- The Robern Engineered Stone Tops and porcelain sinks are recommended for this vanity.
- · Special site preparation is required. Wall bracing and Robern supplied hardware are recommended.
- If a sink will be installed, the plumbing must be roughed into the plumbing cutout area of the vanity. Refer to the sink rough-in and the vanity rough-in for proper placement. The water supply and drain lines must be installed before installing the vanity.

