## S-3010

# **SPEAKMAN®**

## Neo™ Shower Head

## MODELS:

- S-3010: 2.5 GPM (9.5 L/min) flow rate
- S-3010-E2: 2.0 GPM (7.6 L/min) flow rate
- S-3010-E175: 1.75 GPM (6.6 L/min) flow rate


## FEATURES:

- 5 plungers with 45 sprays, 12 massage jets, 3 spray patterns
- Patented Anystream<sup>®</sup> plungers resist scale build-up
- Spray adjusting faceplate
- Plastic body construction, with brass ball nut
- 1/2" -14 NPTF female inlet
- Corrosion resistant finishes
- Coordinates with Neo Collection

## **STOCK FINISHES:**



#### SPECIALTY FINISHES:



#### STANDARDS:

- ASME A112.18.1/CSA B125.1 certified
- CEC (CA Energy Commission) certified, 1.75 GPM only
- WaterSense certified, 2.0 & 1.75 GPM only

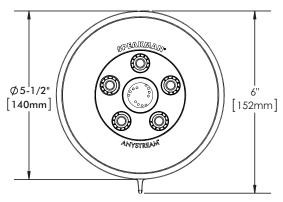
#### WARRANTY:

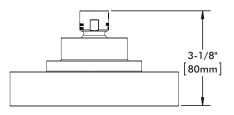
- Visit www.speakman.com for full product warranty information

  Limited Lifetime Warranty (consumer)
- 1 Year Limited Warranty (commercial)









All dimensions are in inches (millimeters) unless otherwise specified and are subject to change without notice.

Architect/Engineer Approval Space:

P: 800-537-2107 F: 800-977-2747 W: WWW.SPEAKMAN.COM R: 02-FEBRUARY 2019