

ZEN-H20-100-G-*

Specification

Product Specifications

Series Gotham

Spout ZEN

Handle H20 (Coupe)

H20-301 Handle Assembly Includes Components

Listed Below

Mounting (3) Holes @ Ø1-3/8" (35mm)

Features Drain Included

Zero-Lead Brass

Ceramic Disc Cartridge

1.2 gpm

Handle

Coupe Cross COU-301-HDL-*

Handle Base

Groove H14-301-BASE-G-*

*Finish

For a selection of available standard finishes, please contact your AF Account Manager, or consult www.davincibath.com. Custom finishes upon request.

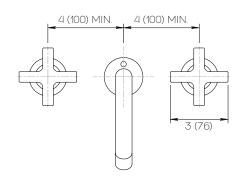
Applicable Codes & Standards

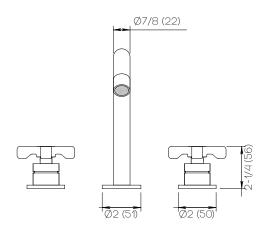
Specified model meets or exceeds the following:

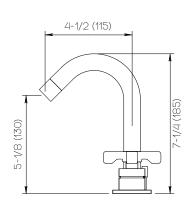
- ASME A112.18.1/CSA B125.1
- US Federal and State material regulations.
- EPA WaterSense®

Important

Dimensions are nominal and may vary within the range of tolerances established by ANSI Standard Al12.18.1. These measurements are subject to change or cancellation. No responsibility is assumed for use of superceded or voided pages.









Dimensions Inches (mm)